



※ 입국 전, 각 캠퍼스 메신저 아이디를 추가하세요.

Before the entry, install the app (Kakaotalk) and add ID for each campus.

入境前,请务必添加各校区的微信。

Trước khi nhập cảnh, vui lòng kết bạn với nhà trường qua tài khoản ZALO tương ứng với cơ sở mình theo học.

Оруулахын өмнө програмыг суулгана уу (Kakaotalk) оюутны хотхон бүрт ID нэмж оруулаарай.

[서울 <u>Seoul</u> 캠퍼스] 어학연수생 담당자 연락처

Phone number: 010-5216-1513

KAKAOTALK ID: mju1513

WECHAT ID: myongji_university

ZALO ID: +82) 01052161513

[용인 <u>Yongin</u> 캠퍼스] 어학연수생 담당자 연락처

Phone number: 010-8071-1513

KAKAOTALK ID: yonginmyongji_univ

WECHAT ID: yongin_mju

ZALO ID: +82) 01080711513



1. 메신저 아이디 추가 (kakaotalk/wechat/zalo) 2. 메시지 보내기 (영문명 / 생년월일 / 입국날짜)

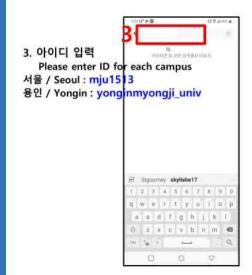
Step1. Add the kakaotalk ID for each campus Step2. Send a message (Name in English/Date of birth/Arrival Date)

第一. 添加各校区的微信 第二. 发送信息(护照上英文名\出生日期\航班日期)

Bước 1: Kết bạn ZALO với trường (theo đúng ID tài khoản tương ứng với c ơ sở mình học)

Bước 2: Nhắn tin cho trường với nội dung Tên tiếng Anh/Ngày tháng năm s inh/ Ngày nhập cảnh) 2. 친구검색 Friend search







5. 친구 추가 Add to friends

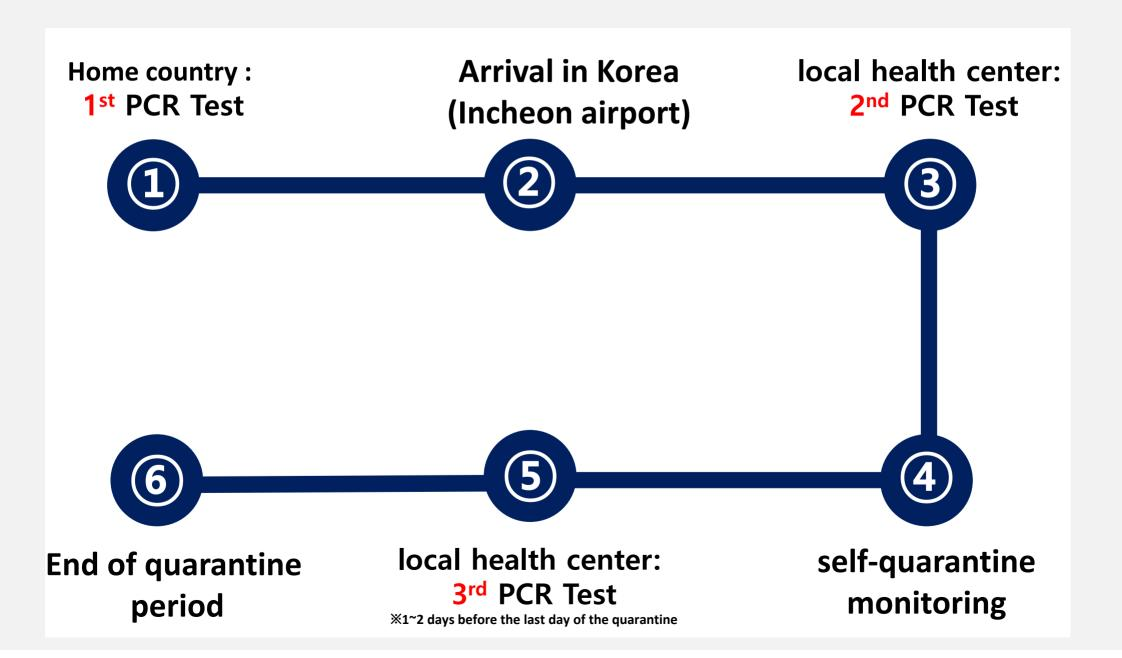


6. 메시지 보내기 Write your name and talk to the teacher Ex) English full name / Date of birth / Date of flight



Procedure







Home country: 1st PCR Test



Category		
①Types of Covid-19 Tests	 Valid PCR test scope: Tests based on gene amplification detection only [NAATs(Nucleic acid amplification tests), PCR, LAMP, TMA, SDA, NEAR, etc.] *RAT, ELISA tests are not accepted *Self-performed tests are not accepted regardless of the methods. 	
②Issuance date	• The test result issued at most 48 hours before departure from the fist embarkation point	
③Required information	The followings must be indicated: - Name*, DOB, test method, test date, test result, issuance date, name of the issuing organization/institution *Your given name and surname as stated in your passport *passport number is accepted.	
4 Test result	• Test result must be negative	
⑤Language	• The certificate must be in English, Korean, or accompanied by a certified English or Korean translation.	
©Testing institution	 All Passengers departing from the Philippines, Indonesia and Russia(by sea only) are required to submit a PCR test result issued by a testing institution/center designated by an overseas mission * Will be effective from July 27, 2021 * The designated testing institution/center is subject to change, so please regularly check the relevant website. 	

X Visit the following website for the latest information on entry into Korea (http://overseas.mofa.go.kr)



Arrival in Korea(Incheon airport)




1. Quarantine inspection	Submission of health declaration form Write down your address and contact number in Korea (refer to page 7)
2. Customs	Customs inspection
3. Baggage Claim	Baggage claim
4. Exit to Arrival Hall	Exit to arrival hall
5. Information Desk for International Students **Only when deemed necessary	Information about the local health center, PCR test, and etc. is available - Terminal 1: near Gate D - Terminal 2: Will be available in August~September, 2021
6. Transportation to your quarantine place	Take a designated cab or airport limousine X If you arrive in the morning, you first need to visit the local health center.



Local health center: 2nd + 3rd PCR Test







(037) (H)



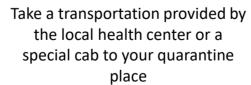
Visit the local health center located near your place of residence

Wait for your turn

Write down the phone number to which you like to receive the test result **University phone number if you quarantine in the university dormitory







※If you visit the local health
center the day after your arrival,
you need to walk to/from the
local health center.





Undergo COVID-19 Test

X 2nd PCR Test: Arrival date or the next day

3rd PCR Test: 1~2 days before the last day of thequarantine

X To book a quarantine taxi: https://www.enkor.kr/taxi



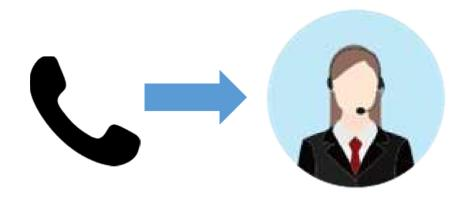
7 days quarantine at your place



Not allowed to leave your quarantine place for 7 days from your arrival date

- ※ Daily report of temperature
- ※ Failure to comply with required process results in immediate deportation





In case of emergency during the quarantine period, contact the local health center first, then the Office of International Affairs, Myongji University



When asked for contact information during quarantine



Type A. Stay4u *Only applicable to students registered in Seoul Campus

- 1. MUST write down valid KAKAO or WECHAT ID on your application. STAY4U will use this information to contact you when you arrive in Incheon Airport to inform you of the meeting point.
- 2. Provide the contact information below to the Airport Customs and the local health center.
 - STAY4U: 010-9297-9974, Kakao ID: stayforu, Wechat ID: Stayforu60

Type B. Stay4Korea *Applicable to students registered in both Seoul and Yongin Campus

MUST contact STAY4KOREA in advance (prior to your arrival in Korea) to receive information about the airport pick-up.

- https://stay4korea.com

Type C. Those who have chosen quarantine places other than A or B

XApplicable to students registered in both Seoul and Yongin Campus

Provide the contact information below to the Airport Customs and the local health center. (Depending on the campus to which you belong)

- Seoul Campus Korean Language Education Center: 010-5216-1513, Kakao ID: mju1513, Wechat ID: myongji university
- Yongin Campus Korean Language Education Center: 010-8071-1513, Kakao ID: yonginmyongji univ, Wechat ID: yongin mju



Self-quarantine monitoring



Self-monitoring: twice a day (10am, 8pm)

Alarm will ring 30 minutes before each monitoring time, and you need to measure your temperature each time.







■ 자가진단 하기 버튼을 선택 합니다.

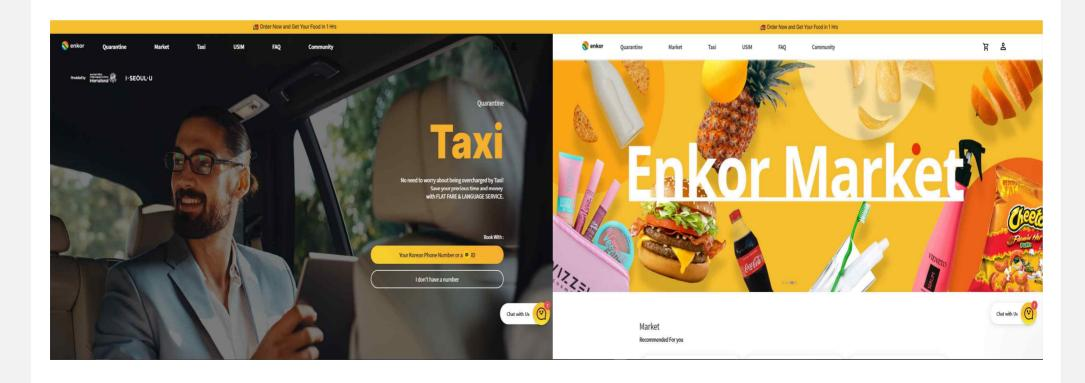
현재 증상을 선택하고, 저장을 누릅니다. 목록을 선택하면 제출결과를 확인할 수 있습니다.



Support services during the quarantine




- 1. For the 3rd PCR test, make a booking for a cab (from your quarantine place to the local health center) at https://www.enkor.kr/taxi
- 2. To order groceries and/or daily essentials,
 - https://enkor.kr
 - https://seoullife.shop






End of quarantine period





At noon on the 8th day from the date of your arrival in Korea XYou will receive an official notification

to confirm that the mandatory quarantine has ended



- 1. Place all garbage collected during the 7 days quarantine period in the orange bag provided (including leftover food)
 - X You may keep leftover food in the fridge during the quarantine period.
- 2. To prevent any leakage, use a white garbage bag provided to wrap the orange bag.
 - **X** How to properly wrap your garbage: https://youtu.be/bkgylC3SuxE

