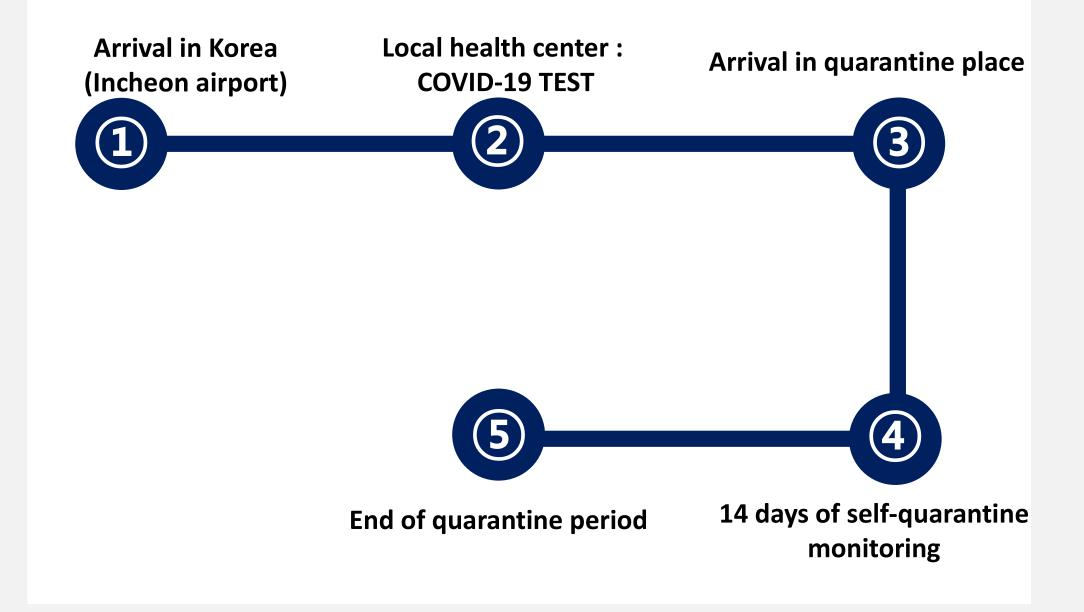


[Upon Arrival in Korea] 14 days quarantine

Procedure

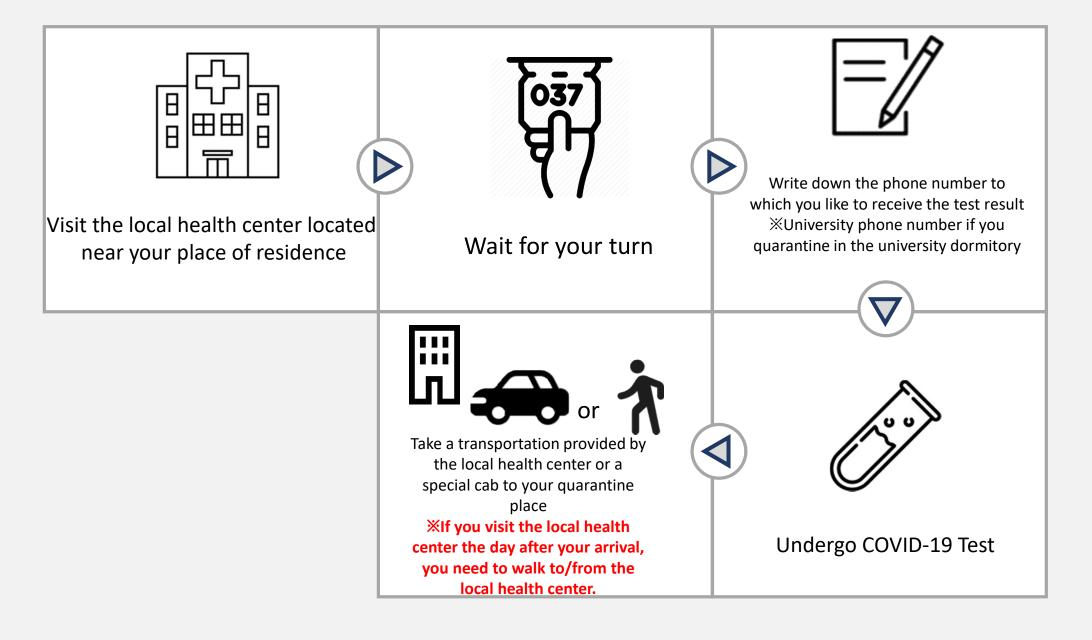




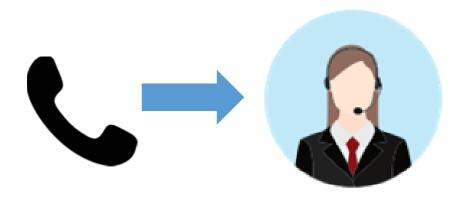
1. Quarantine inspection	Submission of health declaration form Write down your address and contact number in Korea If you quarantine in university dormitory, you need to write down the dormitory address/phone number
2. Customs	Customs inspection
3. Baggage claim	Baggage claim
4. Exit to arrival hall	Exit to arrival hall
5. Transportation to your quarantine place	Take a designated cab or airport limousine X If you arrive in the morning, you first need to visit the local health center.

%Incheon Airport website: https://www.airport.kr/ap_cnt/ch/arr/entmap/t1/ent_t1.do











In case of emergency during the quarantine period, contact the local health center first, then the Office of International Affairs, Myongji University


14 days of self-quarantine monitoring

Self-monitoring: twice a day (10am, 8pm)


Alarm will ring 30 minutes before each monitoring time, and you need to measure your temperature each time.







14th day from the date of your arrival in Korea (at noon) XYou will receive an official notification to confirm that the mandatory quarantine has ended



- 1. Place all garbage collected during the 14 days quarantine period in the orange bag provided (including leftover food)
- \times You may keep leftover food in the fridge during the quarantine period.
- 2. To prevent any leakage, use a white garbage bag provided to wrap the orange bag.

